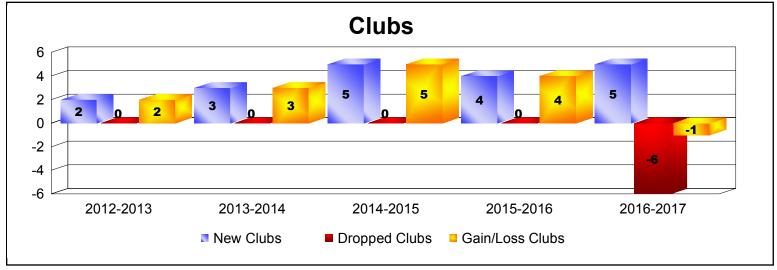
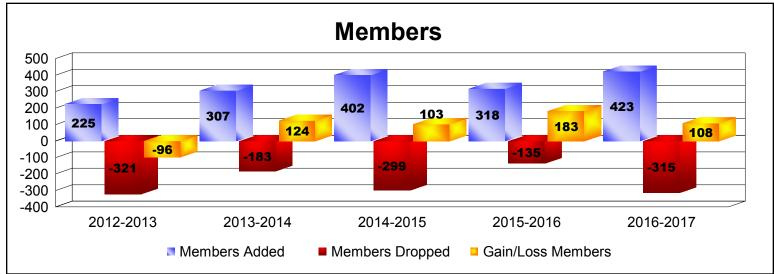
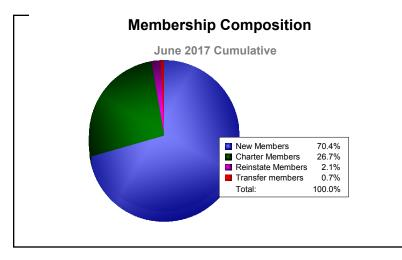
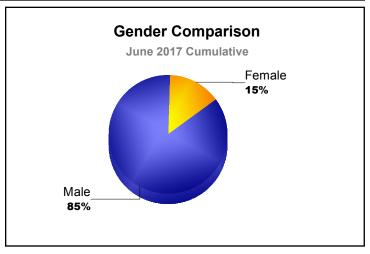
District 315B4 As of June 2017 Cumulative

Year	New Clubs	Dropped Clubs	Gain/ Loss Clubs	New Members	Charter Members	Reinstate Members	Transfer Members	Total Member Added	Total Members Dropped	Gain/ Loss Members
2012-2013	2	0	2	120	49	51	5	225	-321	-96
2013-2014	3	0	3	227	72	7	1	307	-183	124
2014-2015	5	0	5	261	121	15	5	402	-299	103
2015-2016	4	0	4	207	88	22	1	318	-135	183
2016-2017	5	-6	-1	298	113	9	3	423	-315	108
Average	4	-1	3	223	89	21	3	335	-251	84









MBR0065 Page 1 of 1 7/21/2017 12:50:14PM